# FC400-CCL FC400-DAC FC400-EIP FC400-ECT FC400-232



## DIN RAIL MOUNT WEIGHING INDICATOR

# Suitable for many weighing applications such as hopper scale, packing scale, weight level meter, etc....

FC400-CCL A weighing system can be configured easily using CC-Link network.


FC400-DAC Either voltage or current output, corresponding to the indicated value, is available.

**FC400-EIP** A weighing system can be configured easily using EtherNet/IP network. **FC400-ECT** A weighing system can be configured easily using EtherCAT network.

FC400-232 Measured data and results can be collected using RS-232C interface.

# High sampling rate & resolution

High-Speed A/D conversion and powerful digital processing capability of 1200 times/sec. High display resolution of 1/100000 (max).



Measurement can be performed quickly and precisely due to high speed A/D conversion.

#### Application software for USB interface

With communication through USB interface, logging, graph display, setting parameters, and calibration can be done.



#### High performance filter & auto filter adjustment

With combination of low pass filter (0.1 to 300 Hz) which corresponds to various vibration and moving average filter (OFF, 2 to 512) that is effective for periodic vibration, automatic searching for optimal value with accuracy and stability can be achieved. (You can manually adjust the settings too)



#### Compact size

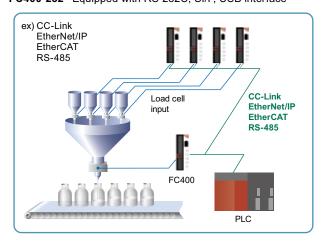
It can be fit into a limited space! Light weight & compact body for 35 mm DIN rail mount.

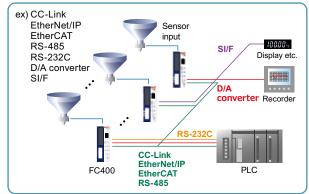


# EtherNet/IP

#### Various interfaces

FC400-CCL Equipped with CC-Link, SI/F, USB interface
FC400-DAC Equipped with D/A converter, RS-485, USB interface
FC400-EIP Equipped with EtherNet/IP and USB interface
FC400-ECT Equipped with EtherCAT and USB interface
FC400-232 Equipped with RS-232C, SI/F, USB interface









#### Basic weighing process control function

Equipped with weighing sequence function to control feeding/discharge gate.

## Input conversion value display

The output signal level of load cell can be displayed in mV/V for monitor purpose.

Malfunction indicator or faulty sensor can be differentiated easily.

#### 6-digit display

24 bit A/D converter enables 6-digit display

#### Equivalent input calibration

Theoretical calibration can be performed easily by registering the capacity and rated output of load cells.

#### Multipoint calibration (linearization)

Three additional points can be defined in the middle between zero and span for better linearity. Eventhough the scale has poor linearity, it can be corrected to be a highly accurate scale.







#### **Specifications**

A1	F	DO 5 V 50/ O to t out out out of the control of the		
Analog	Excitation voltage	DC 5 V±5% Output current: Within 90 mA		
		DC 2.5 V±5% Output current: Within 45 mA		
		(depending on settings)		
		Ratiometric method		
		(Up to 6 350 Ω load cells can be connected in parallel)		
	Signal input range	-2.5 to +5.1 mV/V		
	Zero adjustment range	Automatic adjustment by digital processing -0.5 to +2.0 mV/V		
	Span adjustment range	Automatic adjustment by digital processing 0.01 to 3.0 mV/V		
	Linearization function	Up to three point multi-point calibration is possible		
		using linearization function		
	Min. input sensitivity	0.15 μV/count		
	Accuracy	Non-linearity: Within 0.01% FS		
		Zero drift: 0.0002% FS/°C typ. *When calibrated by 3 mV/V with 5 V		
		Gain drift: 1 ppm/°C typ. of the excitation voltage		
	Filter	Digital low-pass filter 0.1 to 300 Hz		
		Moving average filter OFF, 2 to 512 times		
	A/D converter	Speed: 1200 times/sec.		
		Resolution: 24 bit (binary)		
Display	Display unit	Character height 8 mm		
		Numerical display by 7-segment green LED		
	Display value	Up to 6 digits.		
	Display frequency	Selectable from 1, 3, 6, 13, and 25 times/sec.		
	Status display	RUN, SD, RD, ERR (FC400-CCL)		
		MS, NS (FC400-EIP)		
		RUN, ERR (FC400-ECT)		
External	Output signal	Transistor's open collector output		
signal	(5)	Vceo = 30 V, Ic = 50 mA		
	Input signal	Selectable/configurable		
	(3)	Input is ON when shorted to COM terminal by contact (relay		
		switch, etc.) or non contact (transistor, open collector, etc.).		
		* DC 24 V external power supply is required.		
Interface	CC-Link interface (FC40	00-CCL)		
	D/A converter (Voltage and current output) (FC400-DAC)			
	EtherNet/IP interface (FC400-EIP)			
	EtherCAT interface (FC400-ECT)			
	RS-232C interface (Selectable from Modbus-RTU or UNI-Format) (FC400-232)			
	RS-485 interface (Selectable from Modbus-RTU or UNI-Format) (FC400-DAC)			
	SI/F 2-wire type serial interface (FC400-CCL, FC400-232)			
	USB interface	,		
	1			

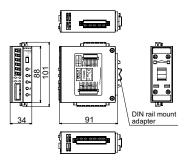
General	Power su	pply voltage	DC 24 V (±15%)
specification	Power co	nsumption	3 W typ. (FC400-DAC, FC400-232)
			4 W typ. (FC400-CCL, FC400-EIP, FC400-ECT)
	Operating	conditions	Operation temperature: -10 to +50°C
			Storage temperature: -20 to +85°C
			Humidity: 85% RH or less (non-condensing)
	Dimensio	n	34(W) × 88(H) × 91(D) mm (Not including projections)
	Weight		Approx. 210 g (FC400-CCL, FC400-DAC)
			Approx. 230 g (FC400-EIP, FC400-ECT)
			Approx. 220 g (FC400-232)
Attachments	Quick manual2, Jumper wire2, Mini driver1, CC-Link connector1 (FC400-CCL)		
	Various I/O connector (FC400-CCL, FC400-EIP, FC400-ECT)2,		
			(FC400-DAC, FC400-232)3
Optional	CA81-USB: miniUSB-computer USB cable 1.8 m		
accessories	CN74:	CC-Link c	onnector (Same as the attachment)
	CN75:	CC-Link c	onnector (Y type branch connector)
	CN76:	CC-Link c	onnector (Terminator connector)
	CN85:	13 p conne	ector for power source/sensor/RS-485
		(Same as	the attachment)
	CN86:	3 p conne	ctor D/A converter (Common with RS-232C connector)
		(Same as	the attachment)
	CN87:	10 p conn	ector for external I/O (Same as the attachment)
CE marking	EMC dire	ctive EN6132	26-1
certification			

#### Structure of product code

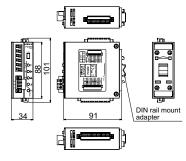
Model	Interface
FC400-CCL	CC-Link, SI/F, USB
FC400-DAC	D/A converter (Voltage and current output), RS-485, USB
FC400-EIP	EtherNet/IP, USB
FC400-ECT	EtherCAT, USB
FC400-232	RS-232C, SI/F, USB

#### External dimension

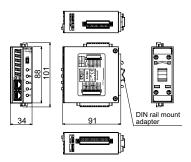
#### ■ FC400-CCL



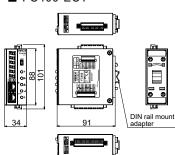
## ■ FC400-DAC



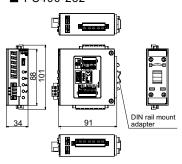
#### ■ FC400-EIP



#### ■ FC400-ECT



#### ■ FC400-232



Unit: mm



<sup>\*</sup> FC400-ECT is Free Run mode. \* Please note that there are possibilities of individual differences in a color tone on display devices such as LEDs, fluorescent display tubes and LCDs due to manufacturing process or production lots.