LC1111/LC1111(DC) PLUG-IN TYPE LOAD CELL CONVERTER



	Specifications	
Excitation voltage	DC 5 V±5% Output current: Within 60 mA (Up to 4 350 load cells can be connected in parallel.)	
Zero adjustment range	±0.4 mV/V (at bridge resistance 350) 20 turn trimmer potentiometer Expandable by external resistance connection if the above range is exceeded.	
Gain adjustment range	0.6 to 1.4 mV/V (HI range) 1.3 to 3.2 mV/V (LO range) Range selectable with the internal jumper.	
Accuracy	$\begin{array}{llllllllllllllllllllllllllllllllllll$	
Output signal	Voltage output: 0 to ±10 V Load resistance: 2 k or more Current output: 4 to 20 mA Load resistance: 500 or less	
Low-pass filter	Low-pass filter (-6 dB/oct.) 2 Hz/-3 dB	
Calibration value	1 mV/V	
Power supply voltage	AC 100 V (±10%) 50/60 Hz It specifies DC 12 to 24 V (±15%) (LC1111 (DC)) at time of order.	
Power consumiption	AC spec: 2 VA typ. DC spec: 2 W typ.	
Operation condition	Working temperature range: -10 to +40°C Humidity: 85% RH or less (non-condensing)	
Dimensions	38(W) × 93.5(H) × 50(D) mm	
Weight	Approx. 300 g	
Attachments	Special-purpose socket1 Fixing spring1 Adjusting screwdriver1 Operation manual1	

- Compact type: 38(W) × 93.5(H) × 50(D) mm
- Built-in excitation voltage. Up to 4 350 load cells can be connected in parallel.
- Current output of 4 to 20 mA

(1)

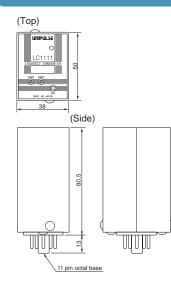
 Simple design for a wide variety of applications and instrumentations.

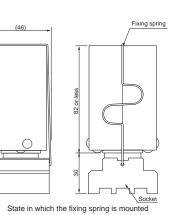
Structure of product code

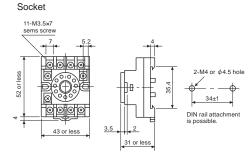
①Standard unit			
	Model	Power supply voltage	
	LC1111	AC 100 V	
	LC1111 (DC)	DC 12 to 24 V	

Internal block diagram OPEN: HI GAIN 0.6 to 1.4 mV/V SHORT: LO GAIN 1.3 to 3.2 mV/V +sic npe MEAS LPF CAL 4 +EXC GAIN Excitatio ιούτ -I CONVERTER power circuit ZERO c≬N -@ EXC(COM) 6_{AC9V} : 100 V (7 Powe 0000 PAC 18 V supply →+15 V circuit →GND CAC 18 V 3^{FG} • -15 V









Unit: mm

UNIPULSE